## Sectoral Export Performance Report June 2023

The report contains export performance from June 2023 of: Sectoral (Leather & Leather Products 41-43 & 6403), Leather subsector (41), Leather Products (42-43), Leather Footwear (6403), Non-leather footwear (64 except 6403)



## Export performance of leather, leather products, and footwear for FY 2022-23 July-June (12 months)

01

02

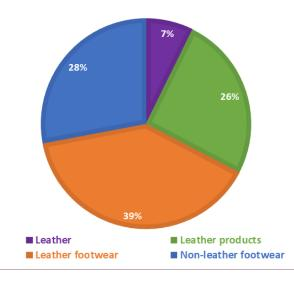
03

Export performance of total sectoral (leather, leather products, leather and non-leather footwear) export performance for the current FY 2022-23 July-June (12 months) reached 1702 USDM, with export growth of almost 0.5% over the SPLY.

Export performance of leather, leather products, and leather footwear for the current FY 2022-23 July-June (12 months) has reached 1224 USDM; sectoral export down almost 2% over the SPLY.

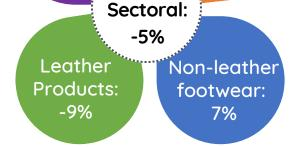
It is important to note that export performance for July-May 2022-23 over the strategic export target is underperforming in all product categories.

Sectoral export share based on 6 months of 2023 Leather Footwear is the highest in export share

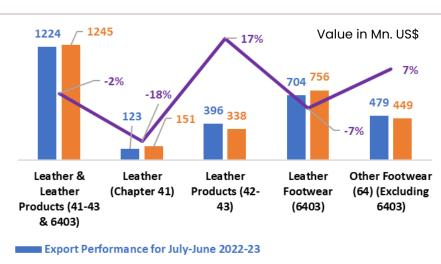


Leather Leather: Footwear: -23% 7% Total

## The export trend of June'23 over May'23



## Negative growth in all products except nonleather footwear



Export Performance for July-June 2021-22

-31%

41)

1440

1224

-15%

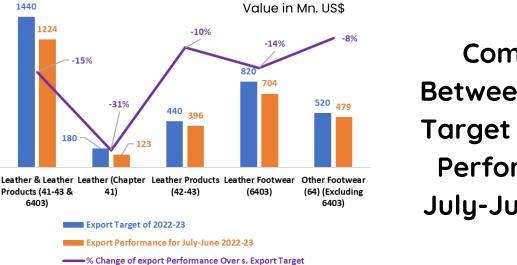
180

Products (41-43 &

6403)

% Change of export performance July-June 2022-23 Over July-June 2021-22

Comparison **Between Export** Performance of July-June 2022-23 over July-June 2021-22



Comparison **Between Strategic Target and Export** Performance of July-June 2022-23