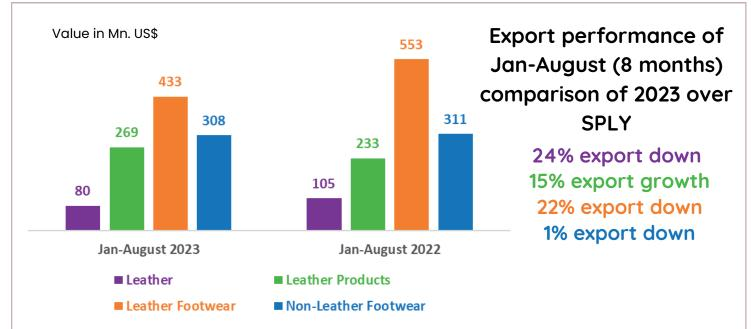
Sectoral Export Performance Report August 2023

The report contains export performance from August 2023 of: Sectoral (Leather & Leather Products 41-43 & 6403), Leather (41), Leather Products (42-43), Leather Footwear (6403), Non-leather footwear (64 except 6403)



Export performance of leather, leather products, and footwear for FY 2024 July-August

01

02

Total Sectoral Export 275 USDM, 8% export down over the SPLY. Export for August was 136 USDM.

Leather, leather products, and leather footwear export is 195 USDM; 12% down over the SPLY. Export for August was 96 USDM.

performance for July-August'23 over the strategic export target is underperforming in all sub-

It is alarming that export

Sectoral export share based on 8 months of 2023 Leather Footwear is the

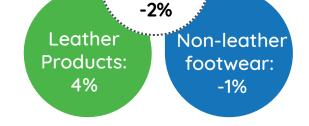
highest in export share

Leather: 69% Footwear: -15% Total Sectoral:

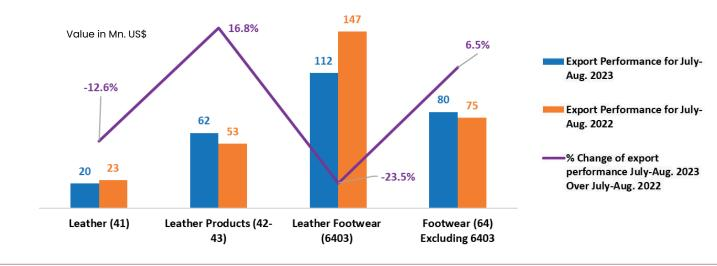
categories.

The export trend of August'23 over July'23

Negative growth in all products except leather and leather products



Comparison Between Export Performance of July-August'23 over July-August'22



Comparison Between Strategic Target and Export Performance of July-August'23

