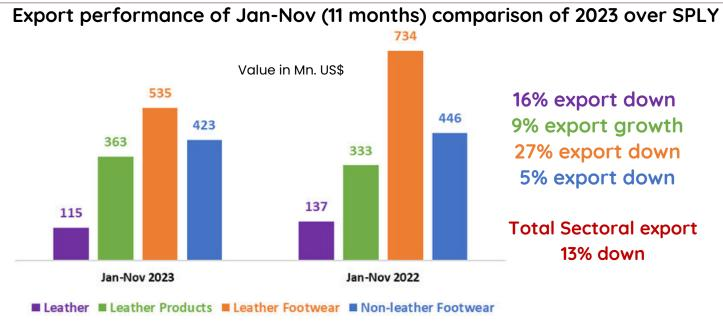
## Sectoral Export Performance **Report November 2023**

The report contains export performance of January-November 2023 of: Sectoral (Leather & Leather Products 41-43 & 6403), Leather (41), Leather Products (42-43), Leather Footwear (6403), Non-leather footwear (64 except 6403)



Export performance of leather, leather products, and footwear for FY'24 Jul-Nov (5 months)

**Total Sectoral Export 622** USDM, almost 17% export down 01 over the SPLY. Export for November was near 141 USDM.

> Leather, leather products, and leather footwear export is 427 USDM; 21% down over the SPLY. Export for Nov was 101 USDM.

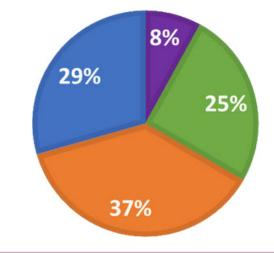
02

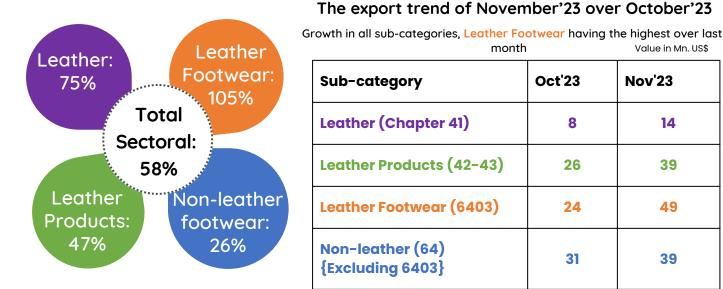
03

It is alarming that export performance for July-Nov'23 over the strategic export target is underperforming in all subcategories except leather.

## Sectoral export share based on 11 months of 2023

Leather footwear is the highest in export share, followed by nonleather footwear and leather products respectively.





month		Value in Mn. US\$	
Sub-category	Oct'23	Nov'23	
Leather (Chapter 41)	8	14	
Leather Products (42-43)	26	39	

Prepared By: Knowledge and Re

